# Cascade Elementary GO Team Business Meeting #2

Where we are - Where we're going

#### Where We Are

Our strategic plan is the guide for the work we're doing in the school. By monitoring the plan and ranking priorities, we can all work towards the common goals. Using the priorities in the strategic plan, the school leadership team developed a Continuous Improvement Plan (CIP) for the current school year.





# Discussion Items

**Current Strategic Plan** 



**Georgia Milestones Math Data** (*if not previously discussed*)

#### **Continuous Improvement Plan**

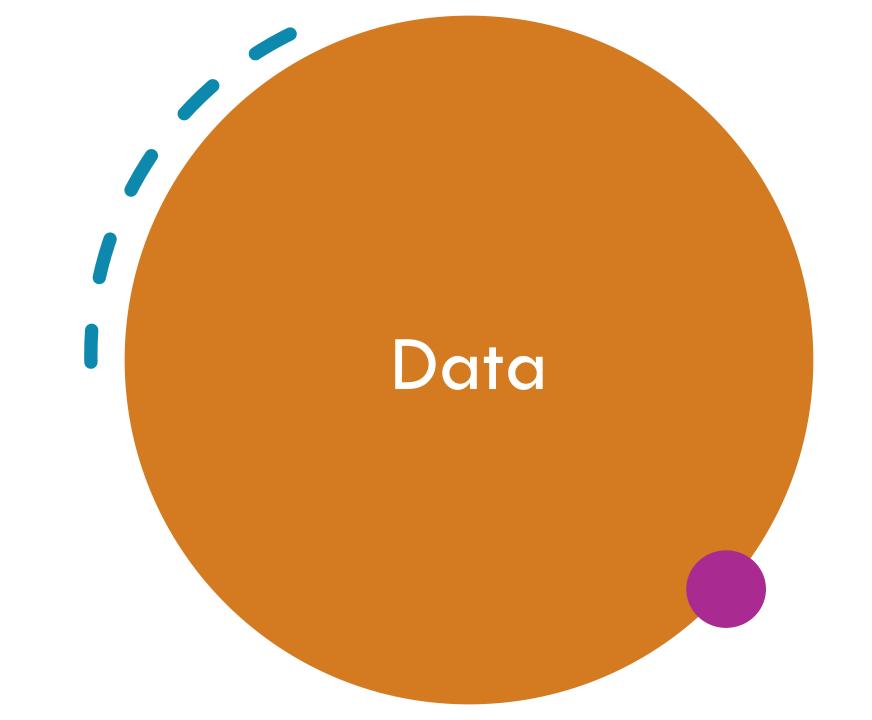
Needs Assessment SMART GOALS Action Plan

#### **Strategic Plan Alignment & Update**

**School Uniform** (*if not previously discussed*)



<i>Mission</i> To prepare students for life, college and care And real world learning experiences in order Global community.	Cascade ers by providing rigorous, equitable, culturally relevant 024 to become fully engaged and realized citizens of the	Elementary School 4 Strategic Plan SMART Gogls	<b>Vision</b> To become the premier elementary school within Southwe Atlanta that provides students with a broad and balanced e				
Improve the proficiency ra of students in grades 3-5 b in ELA by June 2024 on the Milestones APS Strategic Priorities & Initiatives	y 6% of students in grades 3-	cy rates Increase the minutes from -5 by 6% HMH Intervention or the order to improve	n 12 to 20 on ion Platforms in ve growth rates ath by at least				
Fostering Academic Excellence for All Data Curriculum & Instruction Signature Program	<ol> <li>Improve the percent of students achieving an proficient and distinguished levels on the GA</li> <li>Improve Tier 1 instructional strategies in ELA Mathematics</li> <li>Improve early identification procedures for Tabove</li> <li>Remain an IB authorized school.</li> </ol>	A Milestones A & b; Provide pr 2. Conduct week 3. Retain an inter 2 and above 4. Conduct profe	<ul> <li>b; Provide professional learning sessions focused on curricular programs</li> <li>2. Conduct weekly data meetings and rehearsals focused on tier 1 content</li> <li>3. Retain an intervention specialist to oversee protocols and instruction for Tier</li> <li>2 and above</li> <li>4. Conduct professional learning sessions designed to increase program</li> </ul>				
Building a Culture of Student Support Whole Child & Intervention Personalized Learning	5. Continue to implement a Tier 1 intervention & Math	block for ELA 5. Observe and n	ohilosophies monitor the implementation of Tier 1 instructional block				
Equipping & Empowering Leaders & Staff Strategic Staff Support Equitable Resource Allocation	<ul> <li>6. Build teacher capacity using effective instruction coaching strategies</li> <li>7. Increase the amount of certifications and ender among staff</li> </ul>	support teachers	Around Reading Specialist and Math Master Teacher Leader is with instructional strategies fication and endorsement opportunities in staff s	to			
<b>Creating a System of</b> <b>School Support</b> Strategic Staff Support Equitable Resource Allocation	8. Create a positive healthy school environment students thrive, teachers enjoy coming to work, a community trusts		kly house meetings and monthly events for families to engage	e			



#### **GA MILESTONES RESULTS**

Proficient and Above 🔹		er Year Milestones Com				
rade		ELA	Math	Science	Social Studies	
(All)   thnicity (All)  fited Enrollment (All)	] ]	Achievement Levels are above Pre-Pandemic Levels	Achievement Levels are above Pre-Pandemic Levels	Achievement Levels are above Pre-Pandemic Levels		Note: 2019 serves as the
LL (AII) V WD (AII) v ender	] Cascade					starting data point for Principal Momon
(All) • ear (Multiple values) •	]		20.5% 20.6%			
		16.0% 15.5% 15.5%	17.8% 16 70		<sup>6</sup> 13.7% 7.9%	

## SWD- ELA Subgroup Data

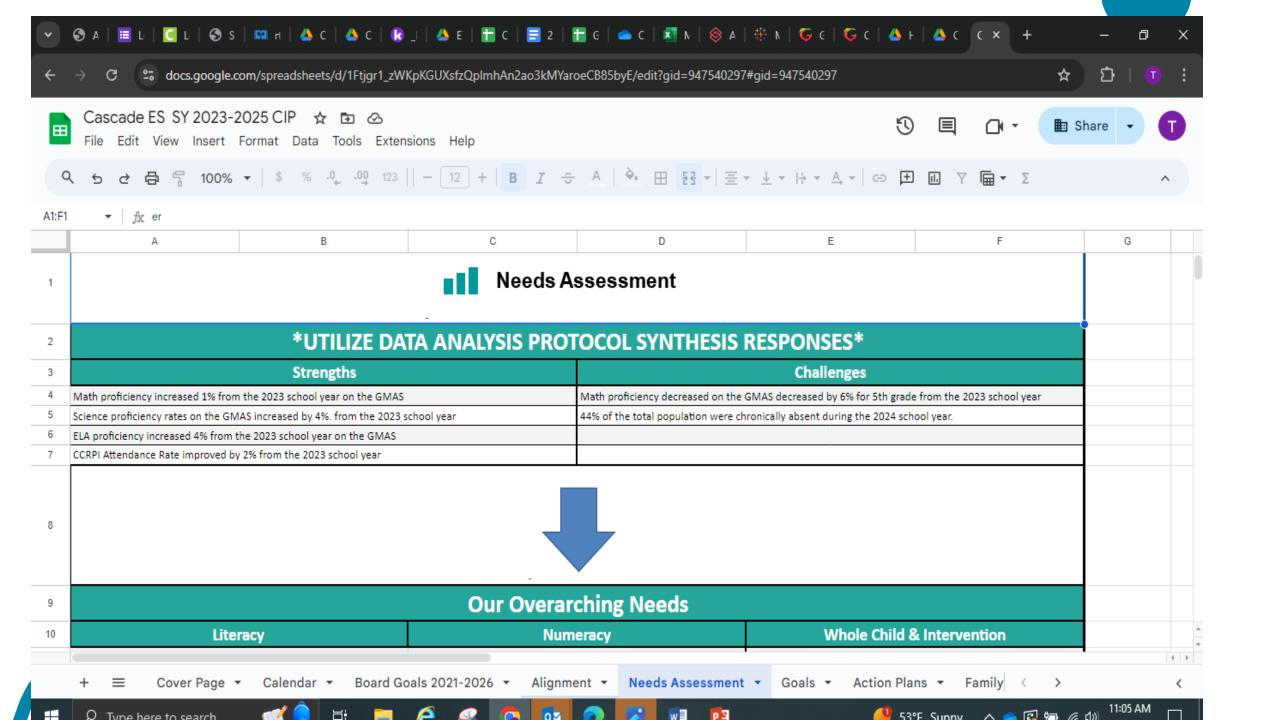
	⇒ .											
sscade 💌	Compare	e by Subgro	oup or Year	(Proficient	and Above)	: Selecteo	l subgroup:S	WD				
hool Year /ultiple values)		Cascade				District						
bgroup Comparison			I Not SWD	ELA	SWD		Not SWD		ELA	SWD		
ND 🔻			NOL SWD		500		NOL SWD			3000		
splay Subject												
ade JI)												
oose Aggregate Level oficient and Above												
ter District Percent by School Type	Cascade											
							37.3%	40.8%				
bgroup Comparison Not SWD SWD						33.4%	37.370					
				17.4%								
		13.6%	9.9%						10.9%	11.4%	11.1%	
<i>uures are supressed for subjects/groups</i> <i>th &lt;15 tests.</i>			5.570		0.0%							
		2022	2023	2024	2024	2022	2023	2024	2022	2023	2024	

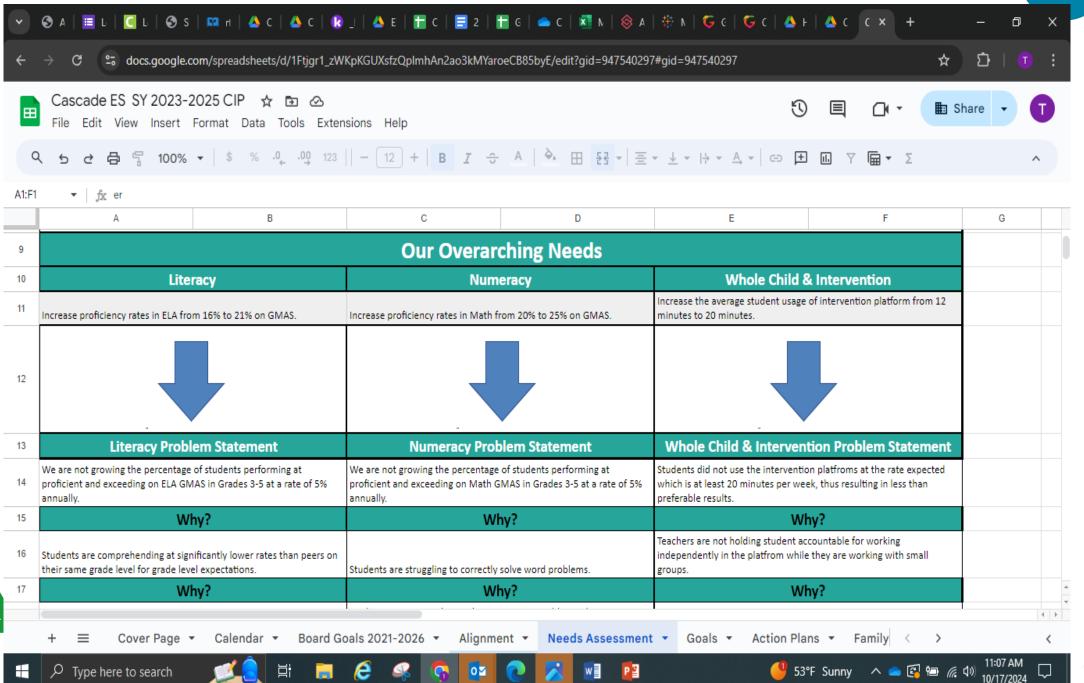
## GO Team Discussion: Data Protocol

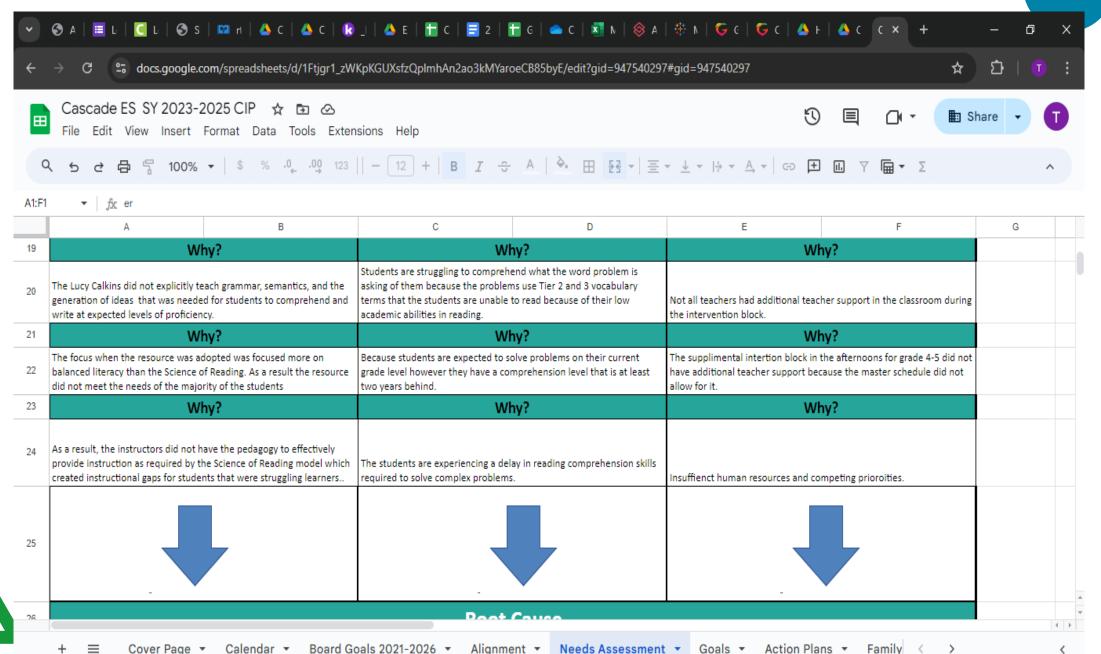
- What do you notice?
- What are your wonderings?
- Based on our school's trend data from MAP assessments and end-of-year test assessments, which student sub-groups and grade levels showed the most significant gaps or unexpected trends?
- Based on our school's trend data from MAP assessments, Milestones and other indicators, are there specific trends that require more focused attention?
- What additional questions do you have?











Calendar -Board Goals 2021-2026 -Alignment -Needs Assessment 
Goals 
Action Plans Cover Page 🔻

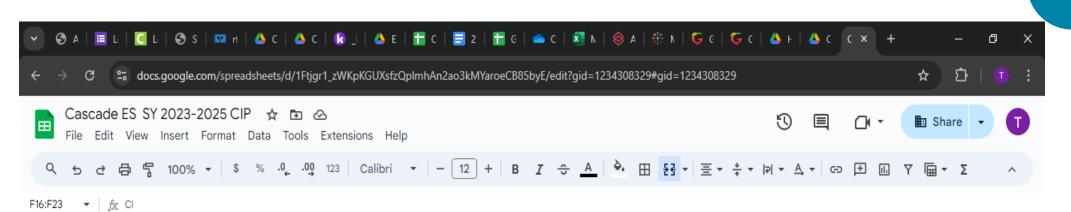
٤

14





<u>.</u>	→ C → docs.google.com Cascade ES SY 2023-20	m/spreadsheets/d/1Ftjgr1_zWKpK0	GUXsfzQplmhAn2ao3kMYaroeCB8	5byE/edit?gid=1234308329#gid=1		☆ む   (	
⊞		ormat Data Tools Extension	s Help		5	🗋 🔹 🛅 Share 👻	Ū
	∖ ጛ ዸ ቆ ኇ 100% ▪	\$ % .0 .00 123 C	alibri •   - 12 +   B		• ≞ • ‡ • ∣ • ▲ • ⊂∋	Ξ 🗓 Υ 🛱 ד Σ	^
F16:F	23 ▼   ƒx CI A	В	С	D	E	F	
6				Literacy SMAR	r Goal		
7	Action Steps	Person/Position Responsible	Timeline of Implementation	Method for Monitoring Implementation	Method for Monitoring Effectiveness	APS 5	
8	-						Parer
10 11 12 13 14	Professional Learning for the Science of Reading: Readers Are Leaders	Administrators,Instructional Coaches, Teachers, Paraprofessionals, and Media Specialists	03/01/24-05/24/25	Cox Campus Module Badge of Completion Reports PL- Redelivery Agendas and Sign In Sheets	Readers Are Leaders Checklists MAP Assessment Reports Formative Assessments Teacher Observations	CI & Data	
15 16 17 18							Effe Parer
18 19 20 21	Explicit Teaching of grammar using Shurley Grammar	Instructional Coach, Teachers	08/01/24-05/24/25	Internalization Plans Observation	Shurley Assessments Writing Assessment	CI	
		•					4 1



	А	В	с	D	E	F	
51				Numeracy SMA	RT Goal		
52	Action Steps	Person/Position Responsible	Timeline of Implementation	Method for Monitoring Implementation	Method for Monitoring Effectiveness	APS 5	
53							
54							Pare
55					Program Usage Reports		
56	Explicit Instructional Teacher/Coach	Instructional Coach, Master Teacher	08/01/24-05/24/25	Internalization Plans	Student Growth Reports	CI	
57	Planning Sessions	Leader, Teachers	00/01/24 05/24/25	Observation	Parent Data Conferences New Teacher Induction Plan		
58							
59							
60							Effe
61							
62							Pare
63	Implement GADOE Tasks						
	Weekly internalizations of the lesson	Instructional Coach, Master Teacher Leader, Teachers	08/01/24-05/24/25	School Calendar of PD	Internalization Plans Observation	CI	
	plans to ensure alignment with GSE	Leader, reachers					
66							4 1
	+	Calendar 🝷 Board Goals	2021-2026 - Alignment -	Needs Assessment 🝷 G	oals - Action Plans - F	amily < >	<
	$\mathcal P$ Type here to search	<u> 🕵 </u>	s 😪 😨 🚾 💽	🔀 🔊 🖻	53°F Sunny	스 👝 🛐 📾 🦟 ଏ୬) 11:13 AM 10/17/2024	

Tresentation fille

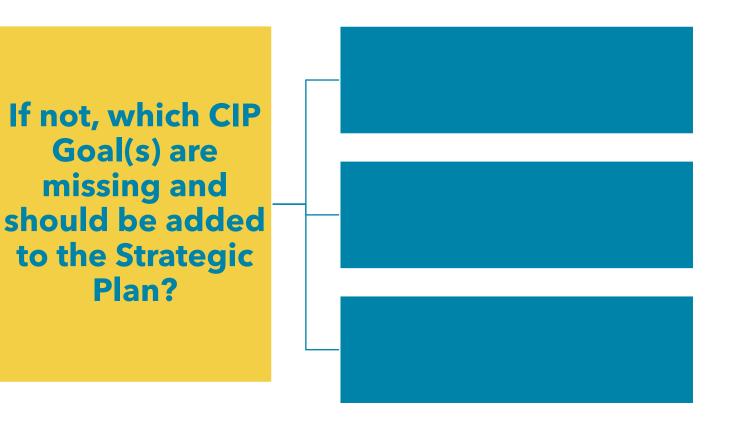
	Cascade ES SY 2023-20				I D	🗇 🔹 🖿 Share 🗸	G
	File Edit View Insert Fo	ormat Data Tools Extension	is Help		Ũ ,	-	
Q	、ち さ 骨 窄 100%,	▼ \$ % .0 .00 123 C	alibri 🔹   - 12 +   B	<i>I</i> <del>≎</del> <u>A</u> <del>≥</del> ⊞ <u>5</u> 3	੶ ≞ • * • । • • ▲ • ⊂⊃	∄ ⊡ Υ ⊑ ▼ Σ	^
6:F2	23 ▼   <i>f</i> j <u>x</u> CI						
	А	В	с	D	E	F	
6			Whole	e Child & Interventi	on SMART Goal		
7	Action Steps	Person/Position Responsible	Timeline of Implementation	Method for Monitoring Implementation	Method for Monitoring Effectiveness	APS 5	Τ
3							Ē
) 0							Pa
	Continue to Meet as a Whole Child	Administrators, Social Worker, SELT,	8/01/24-	Weelds Whele Child Tarelies	Reviewing the whole child tracker,	WC	E
2	Team	School Nurse, MTSS Specialists, Parent Liaison	05/24/25	Weekly Whole Child Tracker	the APS dashboard, Attendance Data	wc	
3							┢
5							E
6							Т
7 8							Pa
-	Increase the amount of Family		8/01/24-	Sign In Sheets, Presentations, Needs	Needs Assessment Reports		
9		Family Engagement/WCI Team	05/24/25	Assessment Survey Results	Whole Child Data Tracker	WC	

18

GO TEAM DISCUSSION: Review the priorities and goals in your strategic plan and the information and goals <u>CIP</u>. Reflect on if updates need to be made to the Strategic Plan.

GO Team Activity & Discussion

## Are <u>all</u> CIP Goals reflected in our Strategic Plan Priorities?



#### Updates to the Strategic Plan

- 1. Add a priority focused on improving the instructional levels of students with disabilities on the Georgia Milestones.
- 2. Remove the intervention block goal and add the whole child reduction list.
- 3. Add Write Score, Heggerty, Morpheme Magic as a tier 1 resource for strategy for priority 1
- 4. Remove priority #5
- 5. Update the goals to align with the CIP for 2025.



Strategic planning will help you fully uncover your available options, set priorities for them, and define the methods to achieve them.

Robert J. Mckain

9/3/20XX

### Where we're going

At our next meeting(s) we will discuss how our data is aligning to our strategic plan and determine if we need to make any adjustments.

Before the end of Fall Semester, we will take **Action** (vote) on any updates to our strategic plan and the ranking our strategic priorities for the 2024-2025 school year.

Let me or the Chair know of any additional information you need for our future discussion.





Please update your GO Team on how the \$45,000 security grant will be used at your school.

The \$45,000 security grant will be used to hire a full time noninstructional aid that will monitor halls and support visitor intake

## Thank you